

LED Cylinder





Introducing the next evolution of the DCC Cylinder series. By combining a suite of customizable features with our highest performing LED modules yet, the DCC provides brilliant illumination and beautiful design versatile enough for whatever your project's needs.

The DCC centers around a modular LED lighting system, so it's easy to install and effortless to maintain. With brand new trim and shade options, an uplighting feature, and mounting for indoor, outdoor, and wet locations, the DCC can be configured to fit a vast range of applications.

The DCC has reached a level of flexibility and customization unmatched in the industry.







The DCC Cylinder is our most versatile product. Choose from a wide range of options to customize mounting, beam angles, lumen outputs, finishes, trim and shade options, uplighting, and more.

Mix and match to create the light you need for the space you want.




"We focus on design a lot when developing our products. The fixture looks great when it's off but when it's on, the light output is beautiful."

DCC Cylinder 3



The DCC cylinder can be configured with a full range of lighting options to match your most challenging specification.

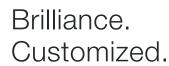




SPOT (25°)

NARROW FLOOD (35°)

FLOOD (50°)



At the core of the DCC Cylinder is DMF's advanced LED modules, which brilliantly illuminate any space with superior color rendition and multiple lumen and beam options. An integrated driver ensures quick installation, while tool-free features require minimal maintenance.

Inside the elegant, cylindrical housing is its core: DMF's LED module system.







GENERAL AMBIENT (65°)

UP/DOWNLIGHT

DCC Cylinder 5

Options & Accessories

Shades, trims, specialty options, even the light engine can all be swapped out in the field, giving you control during and after the installation.



Uplight

Enables light output at elevated levels, while providing glarefree ambiance and the ability to highlight architectural elements.



Snoot

Channels light source and decreases visual cutoff angle to increase focus and mitigate glare.



Hyperbolic Trim

Edgeless trim provides completely smooth, uniform light.



Decorative Trim

Finely crafted acrylic subtly fills your space with beautiful ambient light.



Round & Flat Shades

Re-imagined for more diverse environments while creating a more focused and comfortable general light.



Junction Box Cover

Completes the cylinder's look in open ceiling applications.



Wet Location Rated

Available moisture protection options are IP65 and UL Listed as water-resistant and rated for outdoor use.

Customization

unmatched in

the industry

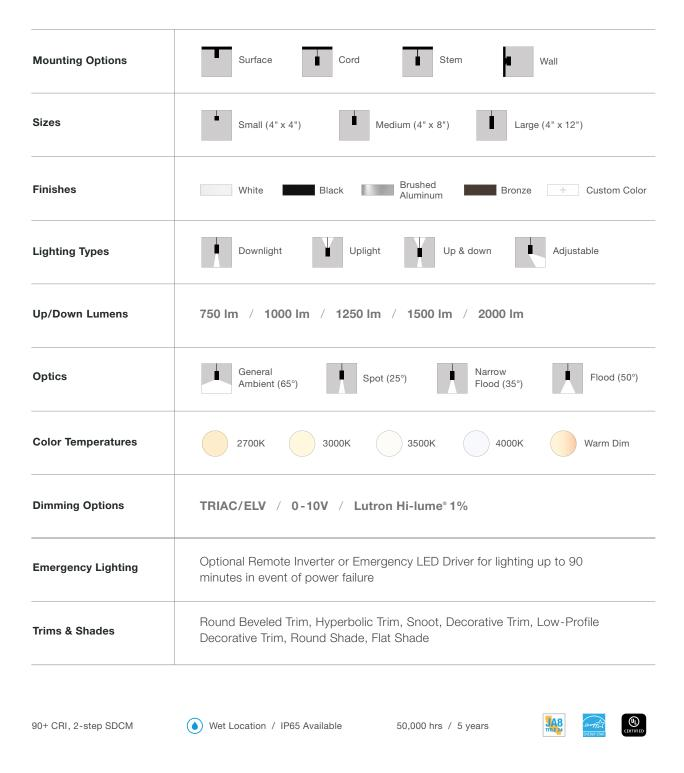


The DCC series combines minimalist design, advanced LED technology, and countless options to bring the highest quality and flexibility to your project.

DMF Benefits:

- Quality & reliability
- Ease of specification
- Ease of field configuration
- Ease of install
- Ships configured in 5 business days (Quantity of 250 or less)
- Product support

DCC Cylinder Options



DCC Cylinder 9



Quick Delivery. Quality Service.

For over 30 years, DMF has been committed to our customers. Our sales team will help you select the perfect product configuration to match your exact project needs, and our customer service team provides personal, responsive support. DMF's nimble logistics and network of suppliers across the United States and Canada ensure fast, accurate deliveries.

series, please visit dmflighting.com

DMF Lighting

1118 East 223rd Street Carson, CA 90745 323.934.7779 info@dmflighting.com dmflighting.com

